Self Study Program 890283

The Arteon

Design and Function - Tablet Format





Volkswagen Group of America, LLC Volkswagen Academy Printed in U.S.A. Printed 6/2018

Course Number SSP 890283

©2018 Volkswagen Group of America, LLC.

All rights reserved. All information contained in this manual is based on the latest information available at the time of printing and is subject to the copyright and other intellectual property rights of Volkswagen Group of America, LLC., its affiliated companies and its licensors. All rights are reserved to make changes at any time without notice. No part of this document may be reproduced, stored in a retrieval system, or transmitted in any form or by any means, electronic, mechanical, photocopying, recording or otherwise, nor may these materials be modified or reposted to other sites without the prior expressed written permission of the publisher.

All requests for permission to copy and redistribute information should be referred to Volkswagen Group of America, LLC.

Always check Technical Bulletins and the latest electronic repair information for information that may supersede any information included in this booklet.

Trademarks: All brand names and product names used in this manual are trade names, service marks, trademarks, or registered trademarks; and are the property of their respective owners.

Table of Contents

Introduction
Body6
Occupant Protection11
Powertrain
Heating and Air Conditioning System15
Running Gear
Electrical System
Infotainment
Car-Net
Glossary44

The Arteon - A Five-Seater Grand Tourer

The Arteon was developed on the modular transverse matrix (MQB) platform. The transverse mounted engine at the front creates space between the axles, allowing a long wheelbase with short overhangs. The result is more legroom in the passenger compartment and a luggage compartment.

Thanks to an aerodynamic silhouette, frameless door windows and a striking rear end design, the Arteon combines the design elements of a traditional sports car with the elegant flowing rear section of a coupé.



s557_001

Product Features

· Progressive Steering


Virtual Cockpit

- · LED Headlights and LED Daytime Running Lights • 8-speed Automatic Transmission · Frameless Door Windows
 - · 9.2-inch Infotainment System
 - 19.8 to 55 cubic feet of Luggage Compartment Volume

s557_007



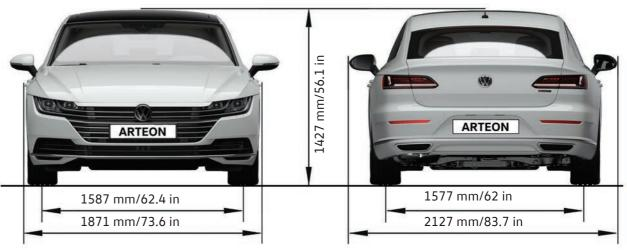
Distinctive Features



Technical Data

Turning Diameter	11.9 m	39 ft
Maximum Vehicle Weight	2030 kg	4475 lb
Curb Weight	1429 kg	3150 lb
Maximum Roof Load	50 kg	110.2 lb
Drag Coefficient	0.279 _{cd}	



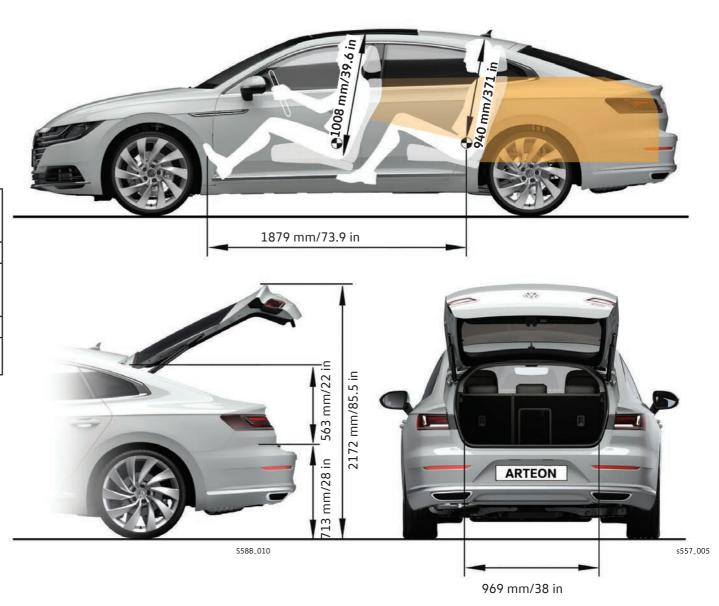


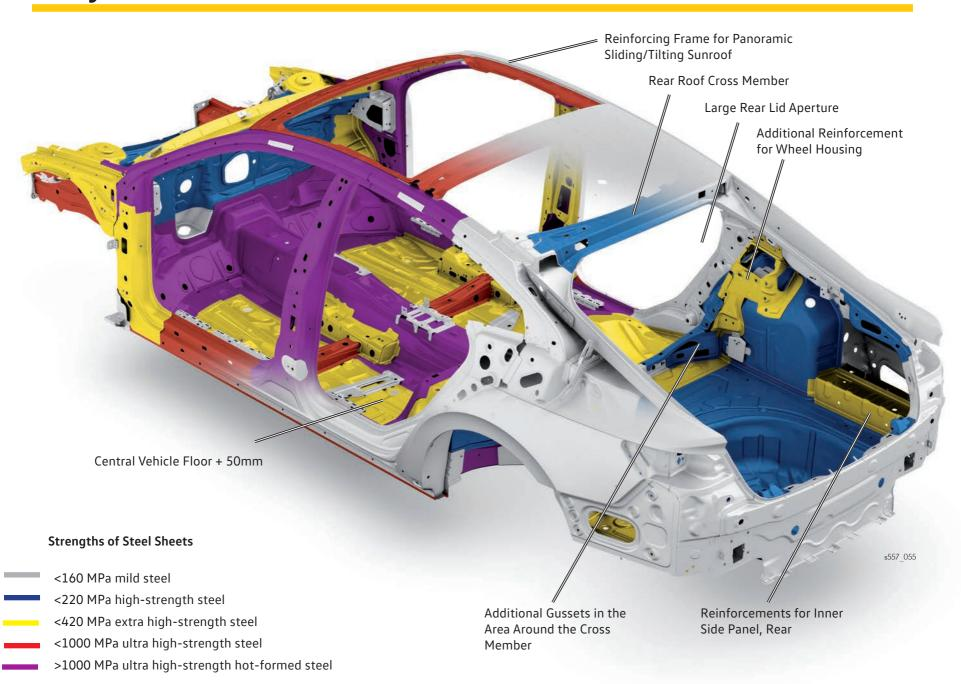
s557_003

Interior Dimensions and Volumes

Interior Dimensions and Volumes

Through-load Width Between Wheel Housings	1005 mm	3.29 ft
Trunk Volume	563 Liters	149 Gallons
Trunk Volume with Rear Seat Backrest Folded Forward	1557 Liters	411 Gallons
Fuel Tank Capacity	66 Liters	17 Gallons
Back Seat Knee Space	167mm	6.5 in



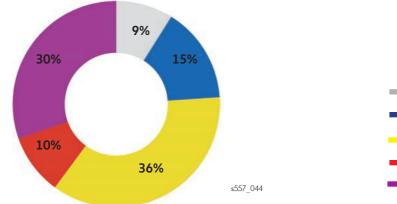


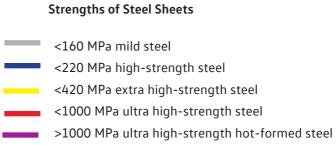
Body Structure

The Arteon has an all-new body design. The modular transverse matrix (MQB-B) is used for the floorpan design. The long wheelbase creates a large feeling of interior space due to the long interior and C-pillar. The development work for the new body structure focused on a high level of crash safety and increasing the torsional stiffness while achieving low weight and creating large body openings.

The rear roof cross member forms a torsional ring for a high level of body stiffness together with the wheel housing reinforcements, the inner rear side panels and the cross member area, which is reinforced with additional gussets.

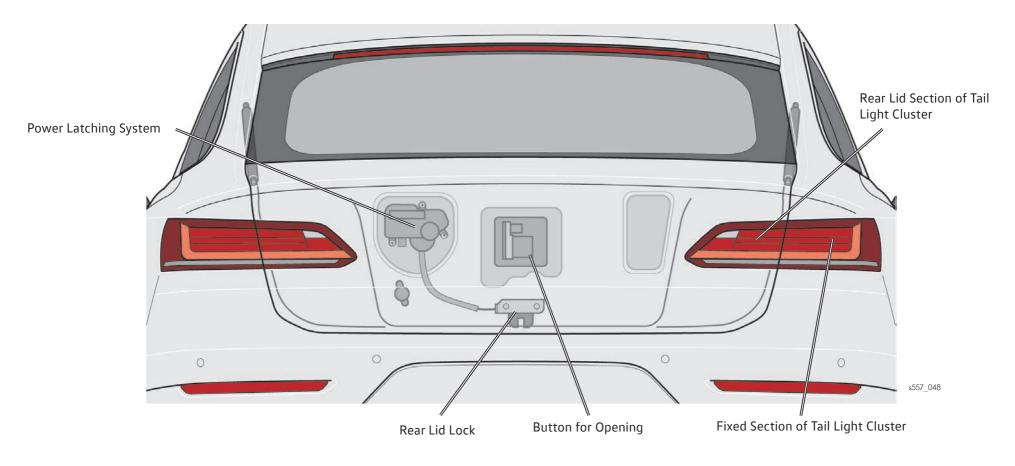
Proportion of Steel Sheets According to Strength





Rear Lid

The rear lid is attached to the body with two single-pivot hinges. It is opened by pressing the release button in the rear lid handle, the remote or the button in the driver's door. The rear lid lock is equipped with an electric power latching system.



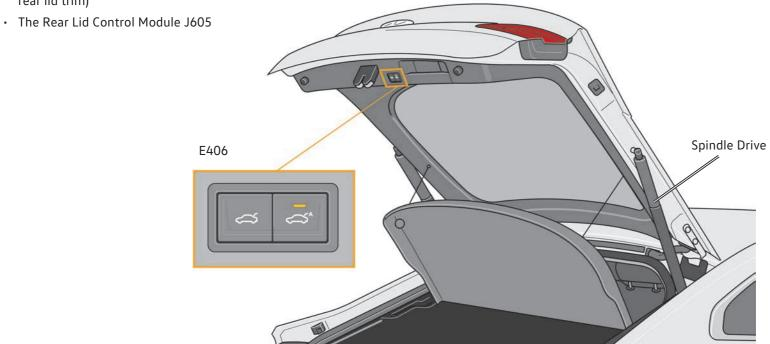
Electrically Operated Trunk Lid

The Arteon is available with an electrically operated rear trunk lid. The system is made up of the following components:

- · The remote control
- The Rear Lid Remote Release Button E233 in the driver door trim
- The Release Button in Rear Lid Handle E234
- · One spindle drive on each side
- Power latching system on rear lid lock

 The Rear Lid Lock Button in Luggage Compartment E406 (located in the rear lid trim) The spindle drive ensures very quiet running and smooth movements. Combined with the power latching system, these features make the rear lid functions easy to use.

It can be opened with the E234, the E233 in the driver door trim or the remote control key. The rear lid can be closed with the E406, the E233 in the driver door trim or the remote control key. The opening height of the rear lid is programmable.



s557_046

Equipment

The illustration shows the equipment features of the Arteon. These systems may vary according to country and equipment level.



Folding Backrest, Split 60:40

Occupant Protection

Passenger Protection

The following occupant protection systems can be installed:

- · Driver airbag
- Front passenger airbag with occupant detection
- Front side airbags
- · Left and right curtain airbags
- · Knee airbag on driver and passenger front

- · Three-point seat belt with front belt tensioner
- · Three-point seat belts on all seats
- Belt force limiters on front and outer rear seats
- · Top tether system



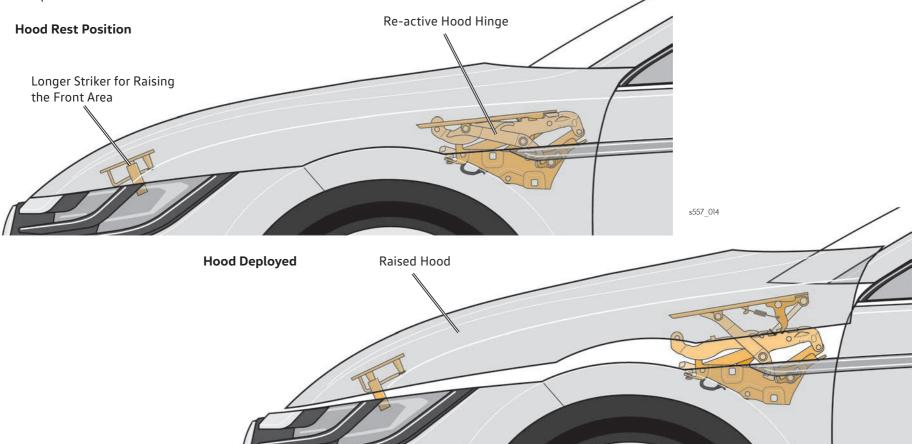
Occupant Protection

Pedestrian Protection

The Arteon features a re-active hood for pedestrian protection.

Re-active Hood

The rear end of the re-active hood is raised during a collision with a pedestrian. This increases the distance between the flexible hood and the rigid engine block. It is deployed by the trigger for pedestrian protection using pyrotechnics. The sensors for collision detection are located in the area of the front bumper.

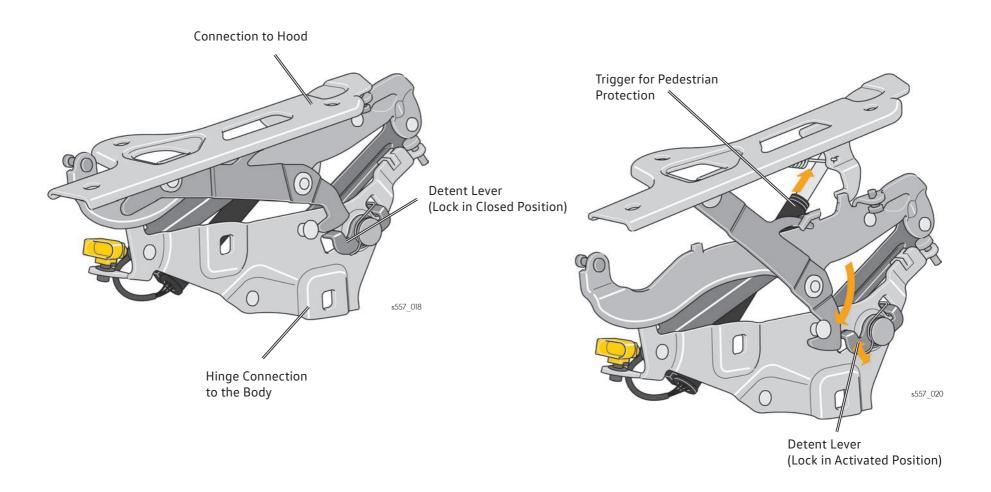


s557_016

Occupant Protection

Normal Position of Re-active Hood Hinge

Triggered Re-active Hood Hinge



Powertrain

The 2.0-l 268 hp TSI Engine

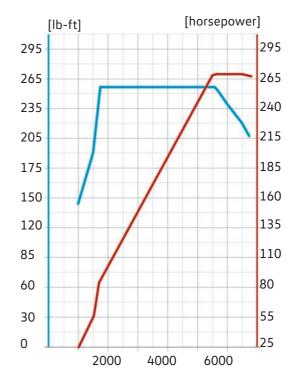
The 2.0-I TSI engine has:

- · Valvelift on the exhaust camshaft
- Exhaust Door Control Module on the left and right mufflers (J883 and J945). During overrun and in a rpm range of 1,000 to 2,700 rpm, one or also both exhaust flaps are closed to minimize droning sounds in the vehicle interior

Engine Code	DLRB	
Туре	4-cylinder in-line engine	
Displacement	1,984cm³	
Bore	82.5mm	
Stroke	92.8mm	
Valves per Cylinder	4	
Compression Ratio	9.3:1	
Maximum Output	268 hp from 5,600 to 6,500 rpm	
Maximum Torque	258 lb-ft from 1,700 to 5,600 rpm	
Engine Management	SIMOS 18.1	
Fuel	92 AKI Premium	
Exhaust Gas Treatment	Three-way catalytic converter, one broadband lambda probe upstream of the turbocharger and one step-type lambda probe downstream of the catalytic converter	



s557_021



Heating and Air Conditioning

Air Conditioning

The Arteon uses air conditioning components from the MQB vehicles. The functions are identical to those in the 2019 Tiguan. A manually/electrically controlled air conditioning system is offered as basic equipment. A Climatronic system is available as an option.

Climatronic

The 3-zone Climatronic system allows the driver and front passenger as well as the rear passengers to independently set their own preferred temperature. Regulation is fully automatic. The three climate zones are supplied by a heater and air conditioning unit located up front.



Front Operating and Display Unit

All Climatronic functions can be set using the front operating and display unit.



s55/_ 145

Rear Operating and Display Unit


The rear operating and display unit is located in the center console. It allows adjustment of the temperature for the third climate zone for the rear seats.



Running Gear and Driver Assist Systems at a Glance

Driver Assist Systems:

- · Area monitoring system Front Assist
 - City Emergency Braking System
- Adaptive cruise control (ACC)
- · Lane departure warning Lane Assist
- · Lane change assist Side Assist
 - Rear Traffic Alert
- · Parking aid
- Parking steering assistance Park Assist (PLA 3.0)
 - Maneuver braking, front and rear
- · Overhead view camera Area View
- Tire Pressure Monitoring System (TPMS)
- Multicollision brake

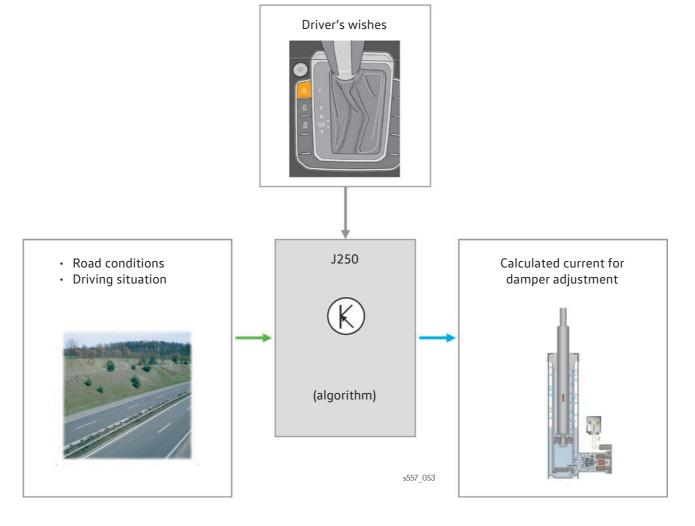


- McPherson strut front suspension
- Four-link rear axle
- · Electromechanical parking brake
- · Electromechanical power steering
 - Parallel-axis drive
- · ABS/ESC MK100 from Continental

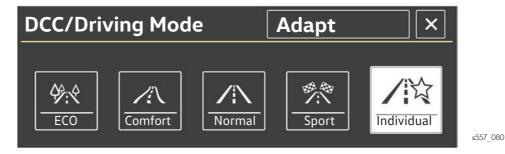
Adaptive Chassis Control DCC

Adaptive chassis control DCC allows you to configure the running gear for normal, sporty or comfort-oriented driving. The electrically adjustable damping is adapted automatically, as is the electromechanical power steering. The adaptive chassis control DCC reacts continuously to different driving situations and takes account of braking, steering and acceleration.

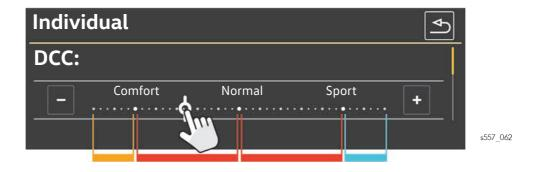
The driving profile selection allows modification of the characteristic curves for damping control, the electromechanical power steering, the transmission and the engine.



After you press the "MODE" button, the "Driving Mode Selection" menu opens where you can choose between the ECO, Comfort, Normal, Sport and Individual characteristic curves (modes).



The "Individual" menu option allows the driver to customise the characteristic curves with infinitely variable adjustments.



A slider (virtual slide control) for DCC is used for the first time in the Arteon. This makes the following possible:

- New intermediate levels between comfort/normal and normal/sport give customers further individualization options.
- Below Comfort there is a further adjustment range that provides a softer running gear configuration with additional comfort characteristics.
- Above Sport is an extended adjustment range with maximum damping. This results in a harder chassis configuration and direct vehicle responses.

For the driver, this means a greater adjustment range and even more individual running gear adjustment possibilities.

Front Radar Sensor

The front radar sensor (Distance Regulation Control Module J428) for Front Assist and ACC is installed behind the radar-compatible VW badge on the Arteon.

Technical data of the sensor:

• Mid-range radar sensor MRR 1.5 EVO

Manufacturer: Bosch

• Frequency: 77GHz

· Range: 160m



Static Calibration

The front radar sensor is calibrated statically on the wheel alignment platform. This is done by aligning the ACC reflector mirror VAS 6430/10 with the vehicle according to the manufacturer's instructions.

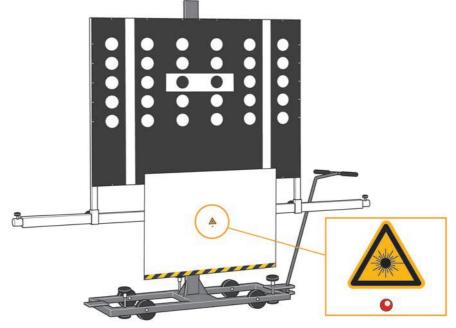
During calibration, the front radar sensor self-adapts based on the adjustment fixture's orientation to the vehicle's axle. The calibration procedure is activated in the Scan Tool test program, and is performed automatically. A mechanical adjustment with adjustment screws is no longer possible, nor necessary.

ACC reflective mirror VAS 6430/10

The ACC reflective mirror VAS 6430/10 is fixed so that it cannot tilt. This makes reliable calibration possible.

The Distance Regulation Control Module J428 needs to be calibrated if:

- · The J428 control module has been replaced.
- The locking plate has been moved into service position or replaced.
- · The rear toe has been adjusted.
- · There is a customer claim.
- There is a record in the event memory.





Always follow the ElsaPro and ODIS Service instructions when performing vehicle procedures.

s557 042

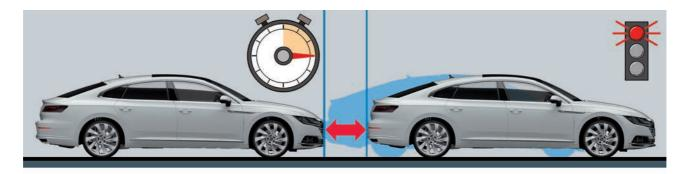
Adaptive Cruise Control (ACC)

The adaptive cruise control system (ACC) regulates the vehicle's speed and its distance from the traffic in front to a value previously set by the driver. The driver remains in charge of the vehicle in all driving situations. The driver can override the system at any time by switching off the system or by depressing the brake pedal or accelerator. Depending on the profile, ACC will accelerate up to the (set) desired speed if the road is clear. If there is a slower vehicle ahead in the same lane, the system brakes and follows that vehicle at a safe distance.



Stop&Go function

The vehicle is braked until it comes to a stop when following a vehicle. If the preceding vehicle moves off again within the first three seconds, the Arteon will follow it automatically.



s557 051

s557 049

Overview of Electrical and Infotainment Systems

These systems may vary according to country and equipment level.



Alternator



Fitting Locations in Electrical System

Depending on vehicle features included, various alternators and batteries may be used. All Arteon models will have an Enhanced Flooded Battery (EFB+) located in the engine compartment. This battery requires either the VAS 6161 or the GRX 3000 for testing and/or charging, with the EFB battery type selected.

Three fuse holders distribute the electricity in the vehicle:

· A multifuse Fuse Panel A SA in the engine compartment electronics box

s557 083


- · A relay and Fuse Panel B SB in the electronics box
- · A relay and Fuse Panel C SC on left under dash panel, behind the storage compartment

12-V Battery in Engine Compartment



Relay and Fuse Holder SB

Multifuse Pre-Fuse Holder SA



Negative Battery Terminal

Positive Battery **Terminal**



Jump Start

Main Fuse Box





The N253 is located in the main fuse box. The electrical supply to the engine compartment, with the exception of the ABS Control Module J104 and Power Steering Control Module J500, is cut off by the N253 and when an airbag is deployed. This allows continued steering and braking.

Headlights

Two types of headlight are available for the Arteon:

- "Eco" LED headlights
- "High" LED headlights with dynamic cornering lights and light assist.

"Eco" LED headlights

The "Eco" LED headlights have the light functions: low beam, high beam, side light, turn signal and daytime running light. Except for the turn signal, all light functions use LED technology. The "Eco" headlight features dynamic headlight range control. The daytime running lights and side lights are formed by four LEDs in the daytime running light/side light LED module. The L shape on the bottom edge of the headlight is created by a light conductor. The LED light is dimmed by 10% for the side light function.



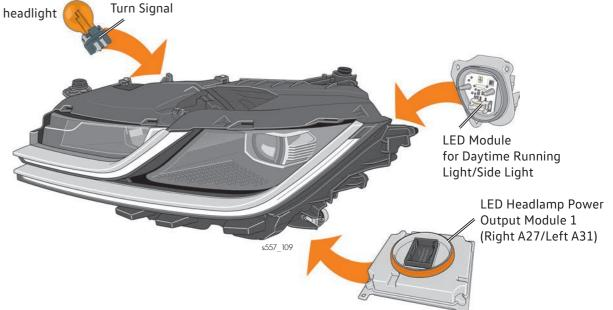
Design

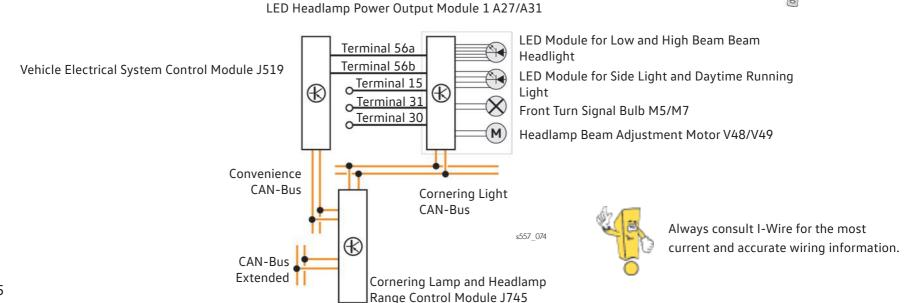
The following LED modules and modules are installed in the headlight housing:

Circuit

The Cornering Lamp and Headlamp Range Control Module J745 is responsible for headlight range control and operates the control motors for headlight range control.

One new feature is that it is also connected to the convenience CAN-Bus. This makes a fast data transfer with the relevant control units and the control unit possible.






"High" LED Headlights

The "High" LED headlight is another headlight from the MQB. In addition to the conventional light functions, it also has the following:

- · Dynamic cornering lights
- · Light Assist
- All-weather lights



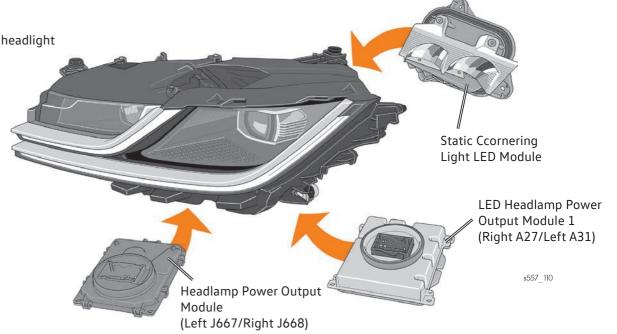
Design

The following LED modules and modules are installed in the headlight

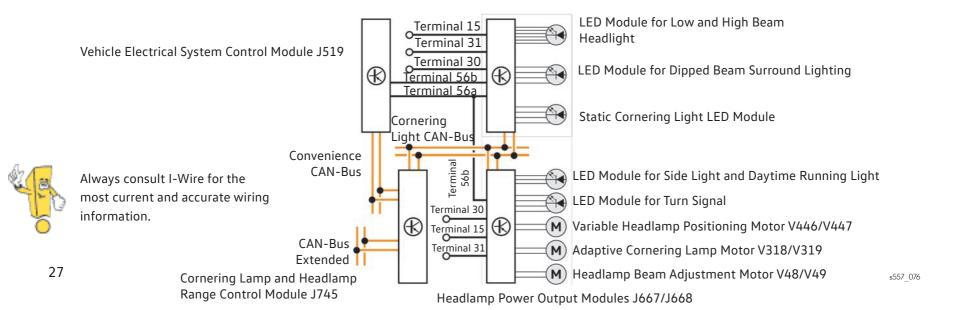
housing:

Circuit

The Cornering Lamp and Headlamp Range Control Module J745 is responsible for headlight range control and the dynamic cornering light. It also controls the control motors for headlight range control and the dynamic cornering light control motors. One new feature is that it is also connected to the convenience CAN-Bus. This makes a fast data transfer with the relevant control units and the control unit possible.



LED Headlamp Power Output Module 1 A27/A31



All-weather Lights

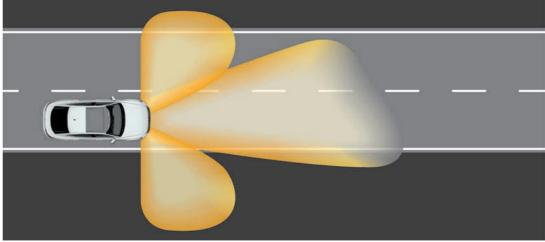
The "all-weather light" function is only available if the vehicle is equipped with the "High" headlights. The all-weather light function distributes the light in a special way to illuminate the road better in generally poor weather conditions like rain, fog and snowfall.

The all-weather light is activated when you press the Fog Lamp Button E315. The static cornering light is switched on simultaneously in both headlights. This function is only possible when the dipped beam is activated at the same time. A function LED in the button indicates the activation status.



Fog Lamp Button E315

Light Distribution when Dipped Beam and All-Weather Light are Activated





Tail Light Clusters

The tail light clusters on the Arteon are equipped exclusively with LED technology. "High" and "High+" versions are available. Both types of tail light cluster are split into a fixed section and a section on the rear lid.

Except for the turn signal function, both types have identical designs and light functions. The turn signal features a dynamic lighting effect on the "High+" version.



"High" and "High+" Tail Light Clusters



Total output per light function:

- · Tail light 12.1W
- Brake light 5.3W
- · Reversing light 4.7W
- Brake light 5.3W
- · Turn signal High 4W
- Turn signal High+ 7.2W

Light Functions

Light Pattern: Tail Light

Light Pattern: Tail Light with Brake Light



Light Pattern: Tail Light with Reverse Light

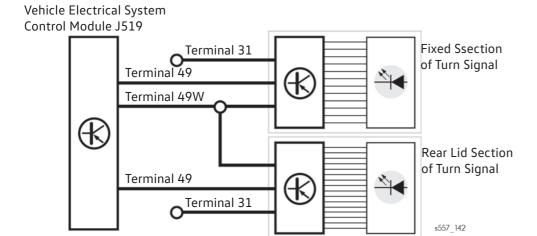
s557 023

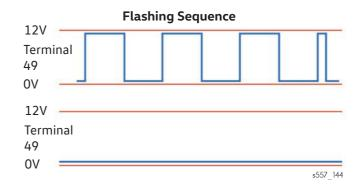


Turn Signal

Light Pattern: Turn Signal "High"







Dash Panel Insert



s557_035

Functions and characteristics

- · Analog gauges for tachometer, speed, coolant temperature and fuel
- Multifunction display showing the following information:
 - Time, total mileage, trip mileage
 - Vehicle warning messages in form of symbols and text in multiple languages
 - Selected range, gear change display
 - Onboard computer with efficiency display
 - Outside temperature, ice warning
 - Cruise control system display
 - Speed warning
 - Date
 - Service interval
 - Additional driver assist systems
 - Navigation guidance
 - Telephone lists
 - Radio station list
 - Oil temperature display

Color Dash Panel Insert



s557 073

Functions and characteristics

- · The same functions as the Medium plus:
 - Color TFT center display with a resolution of 240 x 320 pixels
 - Screen transitions with animations

Digital Cockpit

In the Digital Cockpit the analog gauges are presented virtually. The following warning lights, relevant to driver safety, are still set indicators and are available separately on the screen:

- · Turn signal
- · ABS warning light
- Central warning light (depending on the message displayed)
- · Electromechanical power steering warning light
- · Brake system warning light
- · Electromechanical parking brake warning light
- · Airbag warning light

A custom driver profile can show additional information about the

driving, navigation and assistance functions in the center zone in the speedometer and RPM gauge.

Functions and Characteristics

- 12.3" TFT display with a resolution of 1,440 × 540 pixels
- · Has all of the basic functions
- · Several display options are available
- Automatically switch between displays depending on the active function
- · Graphic display in 2D and 3D
- · Navigation and media indication display



s557 079

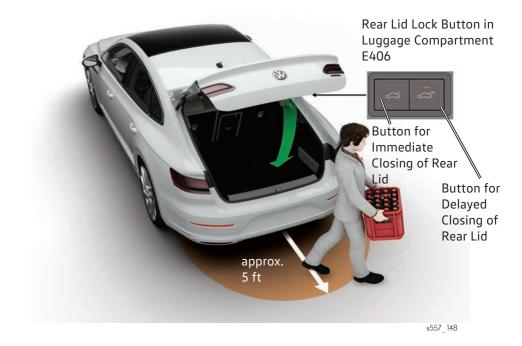
Delayed Closing

Delayed closing is an extension of the "Easy Open" function. An additional button in the rear lid allows the user to activate the function. If the user leaves the rear area of the vehicle along with the vehicle key, the rear lid will close automatically.

The LED in the button will start to flash slowly when the button is pressed for delayed closing. The Access/Start System Interface J965 uses the aerial in the rear bumper to search for an authorized key near the rear of the vehicle. If an authorized key is detected, the user has 20 seconds to leave the area, which extends to approx. 1.5m in range. Once the area has been exited, the rear lid is closed automatically.

The delayed closing is cancelled if:

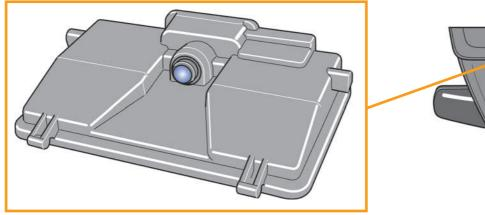
- No authorized key is detected in the rear area for up to 3 seconds after activating the button
- The key remains in the 1.5m wide rear area for more than 20 seconds after activation
- The key that was just removed is detected again in the sensor range during the closing process

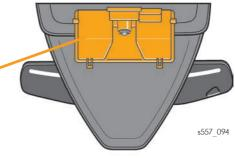


Driver Assistance Systems Front Camera R242

The R242 supplies visual information to several driver assist systems. Detailed pictures of the area in front of the vehicle are generated by the front camera. This visual data is transferred on the sensor fusion and extended CAN-Buses and evaluated by various systems.

The R242 is also a control module. The control module does not only supply signals for the other control units, but controls signals and information for the low beam assist and Light Assist functions as well as for the in some equipment levels. The front camera is installed on the inside of the windscreen above the interior mirror. It has its own heating unit. The Window Defogger for Front Sensor System Z113 prevents the part of the windscreen directly in front of the camera from misting up or icing over.





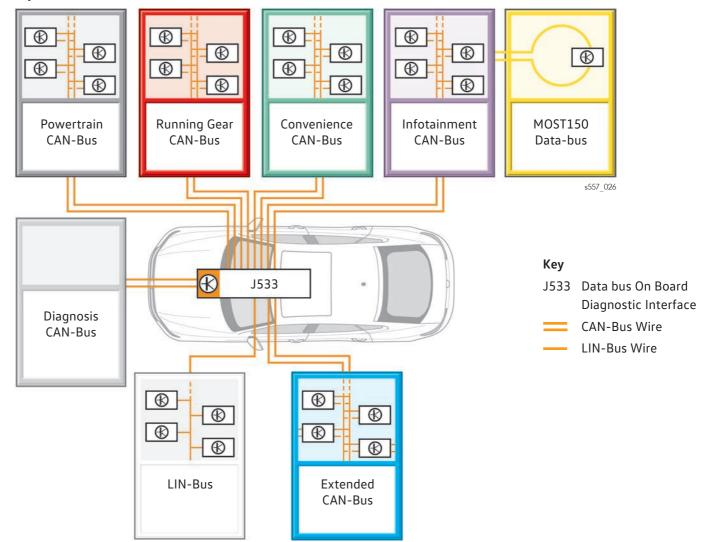
Technical data:

- Resolution: 1280 × 960 pixels
- Pixel size: 3.75μm.
- Opening angle: ±21.9° horizontal, 12.2° vertical
- · Frame frequency: 30Hz (bimodal: 15Hz)
- Color recognition: grey, red and blue
- · Current consumption: approx. 600mA

Networking

Overview of the data bus systems used

All of the Arteon's CAN-Bus systems have a transmission speed of 500 kBit/s. The LIN-Busses transmit at a speed of 19.2 kBit/s, while the MOST150 Data-Bus with fiber optic technology transmit at a rate of 150 MBit/s. The Data-Bus Onboard Diagnostic Interface J533 controls some LIN-Busses and acts as a Gateway between the CAN-Bus systems. Other LIN-Busses are connected to different control modules



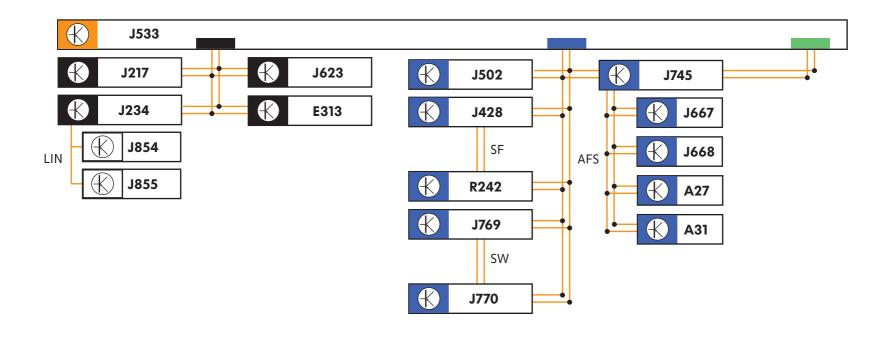
Powertrain and Extended CAN-Buses

J668 Right Headlamp Power Output Module

Module

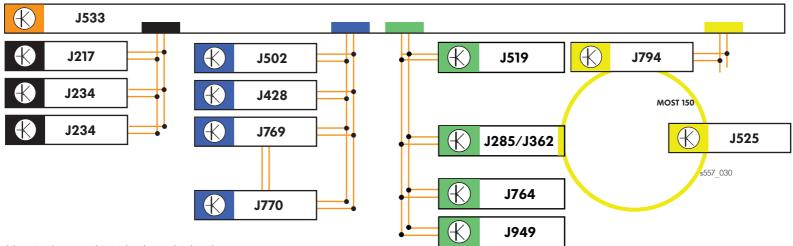
J745 Cornering Lamp and Headlamp Range Control

Only the powertrain and extended CAN-Buses are depicted in this graphic.



Key					
A27	Right LED Headlamp Power Output Module 1	J769	Lane Change Assistance Control Module		Powertrain CAN-Bus
A31		J770	Lane Change Assistance Control Module 2		CAN-Bus Extended
	Selector Lever	J854	Left Front Seat Belt Tensioner Control Module		Convenience CAN-Bus
J234	Airbag Control Module	J855	Right Front Seat Belt Tensioner Control Module		CAN-Bus Wire
	Distance Regulation Control Module	R242	Driver Assistance Systems Front Camera	_	LIN-Bus Wire
	Tire Pressure Monitoring Control Module	AFS	Cornering Light CAN-Bus		
	Data bus On Board Diagnostic Interface	SF	Sensor Fusion CAN-Bus		
	Engine Control Module	SW	Lane Change CAN-Bus		
	Left Headlamp Power Output Module		-		


Immobilizer and Component Protection



Communication Unit

If an authorized key is detected inside the vehicle, the corresponding component protection control modules are checked for component protection. If the result is positive, the vehicle will operate normally.

If the result is negative, the respective control module either partially or totally blocks its operation (i.e., the radio may be turned on but no sound comes from the speakers). At that point the scan tool should be used to go online to enable the component protection function. This online connection may be established with the FAZIT database responsible for enabling component protection and for all immobilizer component adaptations.



Modular infotainment matrix (MIB)

The Arteon has the second-generation modular infotainment system (MIB II). It can have the following radio and navigation systems: Composition Color, Composition Media, Discover Media

Composition Media

Technical features

- Touch-sensitive 8" TFT color display with a resolution of 800×480 pixels
- · CD drive
- · Phase diversity antennas
- · Proximity sensors
- · SD card reader and AUX-IN multimedia port
- · USB multimedia interface
- Support of MP3, WMA, AAC and FLAC audio formats
- · JPEG viewer (image viewer)
- "Basic" mobile telephone interface with Bluetooth profiles: HFP, PBAP, A2DP, AVRCP, MAP, two mobile telephones can be paired at the same time via HFP
- App-Connect
- · Voice control

Front View of Composition Media





The illustration shows the standard version. If certain equipment is ordered, the label or the functions of the buttons may differ.

Discover Media

Technical features

The Discover Media has the following features which are different from or are in addition to the Composition Media:

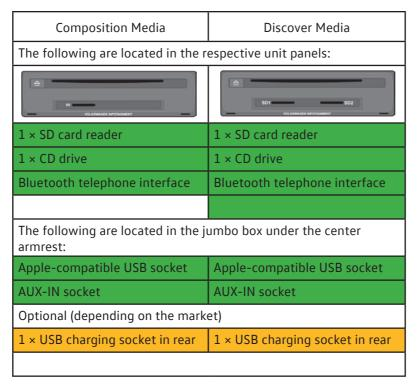
- 2 × SD card readers
- · Navigation function
 - Personal points of interest (POI)
 - 2D/3D map display
 - Sirius Travel Link
 - Sirius Traffic
 - Preset POIs
- App-Connect

Front View of Discover Media



Mobile Telephone/Media Interfaces

The Arteon can be equipped with various mobile telephone/media interfaces:





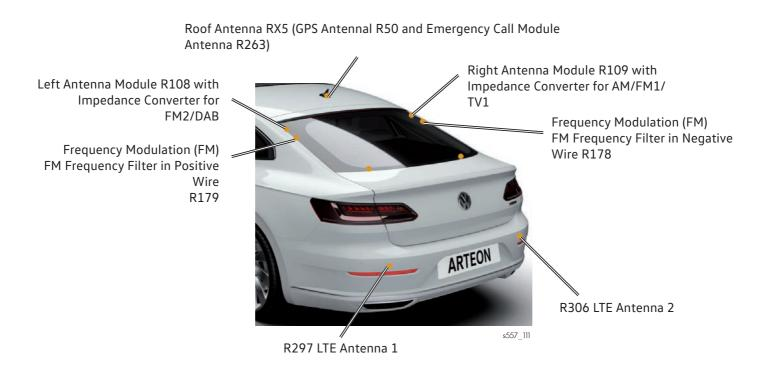
Aerial systems

In addition to the roof aerial, the Arteon also features several aerials in the rear window and behind the rear bumper cover. The aerials for AM, FM and are located in the rear window. The GPS aerial is integrated into the roof aerial.

All telephone aerials that can be installed in the Arteon are LTE-capable. The mobile telecommunication standards GSM, UMTS and LTE are covered. The assignment and/or the installation of the different telephone aerials and the emergency call module aerial depends on the equipment.

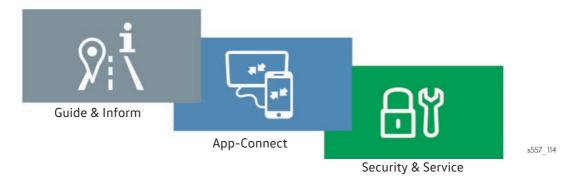
A frequency filter for amplitude modulation (AM) is not necessary in the vehicle as the AM aerial (top three ladders) in the upper area of the rear window is not heated. These three ladders are used exclusively for AM reception.

The following figure shows the aerial components of a fully-equipped Arteon.



Car-Net

The Arteon has the following Car-Net services available:





The online applications and functions depend on the country and features included. All services are not available at vehicle launch. You may consult the Car-Net functions available in your market on the following information page: www.volkswagen-carnet.com.

Control Module for Emergency Call Module and Communication Unit J949

The Control Module for Emergency Call Module and Communication Unit J949 is a data interface with subscriber identification. It transfers and receives data and commands for Car-Net Security & Service.

The J949 can establish an Internet connection through the mobile phone network. This allows receiving, processing and executing commands with the ignition switched on or off. Data exchange is direct and coded. There is no direct data transmission between the customer terminal, the CP (Customer portal) or smartphone (application) and vehicle. The control module is located behind the infotainment screen.



s557 115

AAC - (Advanced Audio Coding)

AAC is an audio data compression method developed by the Moving Picture Experts Group that is used in the MP2 standard (MPEG layer 2).

ABS - (Anti-lock braking system)

Traction control system which prevents the wheels from locking when braking.

ACC - (Adaptive Cruise Control)

Abbreviation for the automatic adaptive cruise control system.

AFS - (Advanced Frontlighting System)

Abbreviation for the cornering light CAN-Bus. This function improves illumination of the road considerably when the vehicle is cornering as the headlight light beam pattern is directed according to the position of the steering wheel.

AM

Amplitude modulation, electromagnetic wave used to transmit messages. In amplitude modulation, the amplitude of the high frequency is varied.

AUX-IN

Signal input for external audio devices.

A2DP - (Advanced Audio Distribution Profile)

A technology used by many manufacturers which allows wireless transmission of stereo audio signals to a corresponding receiver via Bluetooth.

Bluetooth

Bluetooth is an industry standard developed by the Bluetooth Special Interest Group (SIG) for wireless communications between devices over short distances.

CAN - (Controller Area Network)

Standardized digital twin-wire data network used in vehicle electronics.

DAB - (Digital Audio Broadcasting)

Radio channel broadcast digitally by radio stations. DAB+ is a further development of digital radio, which was introduced in 2011 in Germany.

Driver Alert System

Electronic driver assist system which alerts the driver to decreasing attentiveness.

DVD - Digital Versatile/Video Disc

A further development of optical storage media with a memory capacity of 4.7 GB, on one-sided, singlelayer DVDs (single-layer DVD, DVD±R, DVD±RW), and 8.5 GB, on one-sided, double-layer DVDs (dual-/double-layer, DVD±R-DL, DVD-RW±DL).

EFB - (Enhanced Flooded Battery)

Abbreviation for the improved form of a wet battery.

ESC - (Electronic Stability Control)

Electronic stabilization program, previously abbreviated to ESP.

FLAC - (Free Lossless Audio Codec)

Audiocodec for loss-free audio data compression.

FM

Frequency modulation, electromagnetic wave used to transmit messages. In frequency modulation, the frequency of the carrier wave varies in step with the information signal. The amplitude remains constant.

Front Assist

Electronic area monitoring system that monitors the distance from the vehicle in front, issues a warning if there is a risk of a collision and automatically brakes the vehicle.

GPS - (Global Positioning System)

Officially NAVSTAR GPS, this is a global satellite navigation system for position location and time measurement.

GSM - (Global System for Mobile communications)

Standard for digital mobile telecommunications networks that is also used for data transfer and text messages (SMS).

HFP - (Hands-free profile)

Bluetooth standard for hands-free system.

JPEG - (Joint Photographic Experts Group)

Designation that describes various methods of image compression. It was developed by the Joint Photographic Experts Group. The designation also applies to an image format file.

Lane Assist - (Lane departure warning)

Electronic driver assist system that draws the driver's attention to any departure from a lane and compensates minor deviations within the scope of the system limits.

LED - (Light Emitting Diode)

Energy-saving lamp system in which one or more light-emitting diodes are connected to form a source of light.

LIN - (Local Interconnect Network)

Serial single-wire data network, which is used to connect electronic components to higher-level control units.

LTE - (Long Term Evolution)

Designation of fourth generation mobile telecommunications standard. The transfer rate is considerably higher than with previous standards (e.g. GSM, UMTS).

MAP - (Message Access Profile)

Allows you to read and write SMSs.

MIB - (Modular infotainment matrix)

Designation for a modular system used by many brands and models for the vehicle's infotainment components.

MOST - (Media Oriented Systems Transport)

This is a serial bus system for transmitting audio, video, speech and data signals. Volkswagen currently uses fibre optic cable for this bus system.

MP3

Abbreviation for MPEG Layer3 (Motion Picture Experts Group Layer 3); compression standard for audio data formats.

MQB - (Modular transverse matrix)

Designation for a modular system used by many brands and models in vehicle development and production.

Park Assist - (Park assist steering)

Driver assist system which actively supports the driver when parking or leaving a parking space, depending on the system version.

PBAP - (Phonebook Access Profile)

Bluetooth profile for transfer of address data and telephone numbers to the Infotainment system.

Personal POI

A personal POI is an additional point of interest added to the infotainment system by the driver. Several personal POIs can be combined in one POI package, which can in turn can contain the position data of numerous special destinations. POIs can be assigned to different categories within the package. An icon can be allocated to each of the categories, which is then shown in the map view of the navigation system.

POI online search - (POI = Point of Interest)

Information relating to an interesting navigational item within the navigation system and route planning.

rSAP - (remote SIM Access Profile)

Profile that enables the SIM card to be read and its access data to be used by the universal mobile telephone preparation (UHV).

SD card - (Secure Digital card)

Small and robust memory cards, e.g. for digital cameras.

SENT - (Single Edge Nibble Transmission)

The SENT protocol is a digital protocol that meets the requirements resulting from the increased use of sensors in automotive technology and transfers the data from the sensors to the control units. It uses an unshielded three-wire connection via which the sensors are also supplied with power. The transfer via SENT protocol non-critical towards interfering signals.

Side Assist - (Lange change assist)

Driver assistance system that supports the driver during overtaking and lane changing manoeuvres.

SIM card - (Subscriber Identity Module card)

A SIM card is a chip card with a built-in processor that can be inserted into a mobile telephone. It can be used by a mobile telephone user to log into a telecommunication network.

TFT - (Thin Film Transistor)

Abbreviation for a flat screen with a transistor display matrix.

Top tether system

The top tether system is used for additional child seat anchoring on the rear seat bench.

TPLI - (Tire Pressure Loss Indicator)

Driver assist system that alerts the driver to deviations in the tire pressures from the preset figure on all four wheels.

TPMS - (Tire Pressure Monitoring System)

Driver assist system that informs the driver about the current tire pressures. It is a directly measuring system. If the tire inflation pressure is too low or there is a rapid pressure loss, the driver is warned by optical and/or acoustic signals.

Traffic Alert

When reversing out of a perpendicular parking space, this system warns the driver about moving objects in the area behind the vehicle.

UMTS - (Universal Mobile Telecommunications Systems)

Mobile telephone/data standard of the third generation with which data transfer rates of up to 42 Mbits per second are possible.

UPnP - (UniversalPlugAndPlay)

Standard that serves to actuate devices from any manufacturer (audio devices, routers, printers, house controls) via an IP-based network.

USB - (Universal Serial Bus)

A standardised interface between various electronic devices such as computers, printers, scanners and televisions etc.

WLAN

Wireless local area network used to create a connection to the internet.

WMA - (Windows Media Audio)

Specific Microsoft Windows audio format.

Knowledge Assessment

An on-line Knowledge Assessment (exam) is available for this Self-Study Program. The Knowledge Assessment may or may not be required for Certification.

You can find this Knowledge Assessment at: www.vwwebsource.com

For Assistance, please call: Volkswagen Academy, Certification Program Headquarters 1-877-791-4838 (8:00 a.m. to 8:00 p.m. EST)

Or, E-mail: concierge@volkswagenacademy.com





Volkswagen Group of America 2200 Ferdinand Porsche Drive Herndon, VA 20171 2018

